T1430-08-53

Linking 3DP manufacturing with SIFT-MS Volatiles Organic Compound Analysis

John Robertson^a, Gavin W. Halbert^a ^a CMAC, University of Strathclyde, Glasgow, UK ^b Syft-Technologies, ^c Element Materials Technology

CONTACT INFORMATION: elke.prasad@strath.ac.uk

PURPOSE

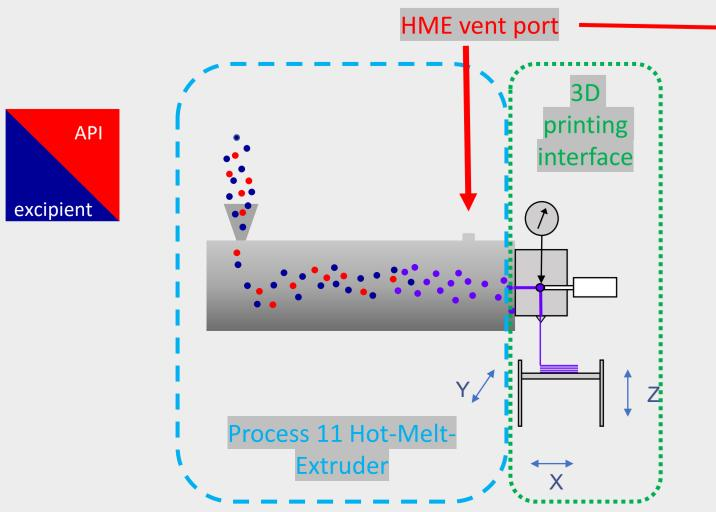
3D printing (3DP) oral solid dose forms by Fused Filament Fabrication has gained increased interest in recent years. To facilitate efficient formulation and process development, some studies developed and implemented rheological and mechanical screening tests [1-3]. However, changes in the formulated polymeric system due to processing at elevated temperatures and shear have not been addressed. In this study, SIFT-MS Volatiles Organic Compound Analysis was employed to monitor a 3DP manufacturing process.

OBJECTIVE(S)

To monitor volatile organic compounds during a material extrusion 3D printing process.

METHOD(S)

A 50% w/w Paracetamol formulation in Co-povidone (Plasdone[™] S-630, Ashland) was processed at 130°C with a linear printing speed of 40 mm/s on a filament free 3D printer (Intellectual Property Office UK, patent application number 2101534.2). The tablet weight over time was monitored during the manufacturing process. SIFT-MS analysis mass scan from 15 - 400 m/z employing H30+, NO+ and O2+ reagents was performed during the manufacturing process on volatiles extracted from the vent port of the Hot-Melt-Extruder of the 3D printer.






Figure 1: Filament free HME-3D printer with Sift-MS sampling setup.

Elke Prasad^a, Ecaterina Bordos^a, Vaughan Langford^b, Mark Perkins^c,

RESULT(S)

- Weight increase of 50% w/w Paracetamol Plasdone S-630[™] 3D printed tablets after 16 prints (Figure 1)
- SIFT-MS VOC analysis monitored changes in volatile organic compounds over time exiting the HME vent port (Figure 4A - 6B)
- PCA analysis on sampling interval datapoints showed a clear difference of sampling interval G1 to all other sampling intervals (G2 – G 5) (Figure 4B-6B).
- Further studies are required to identify these products, the associated changes in the polymer system and the impact of manufacturing process conditions on these.

400 008 **ja**

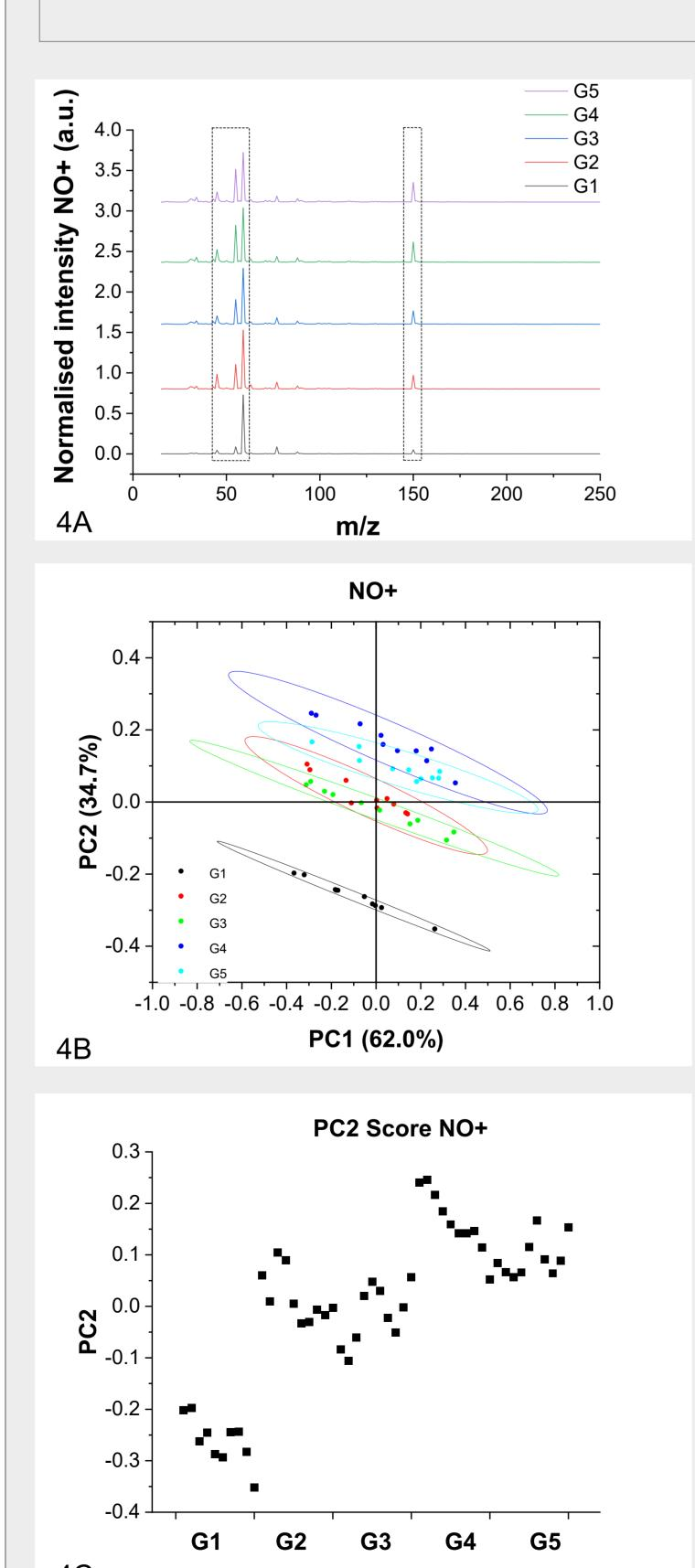
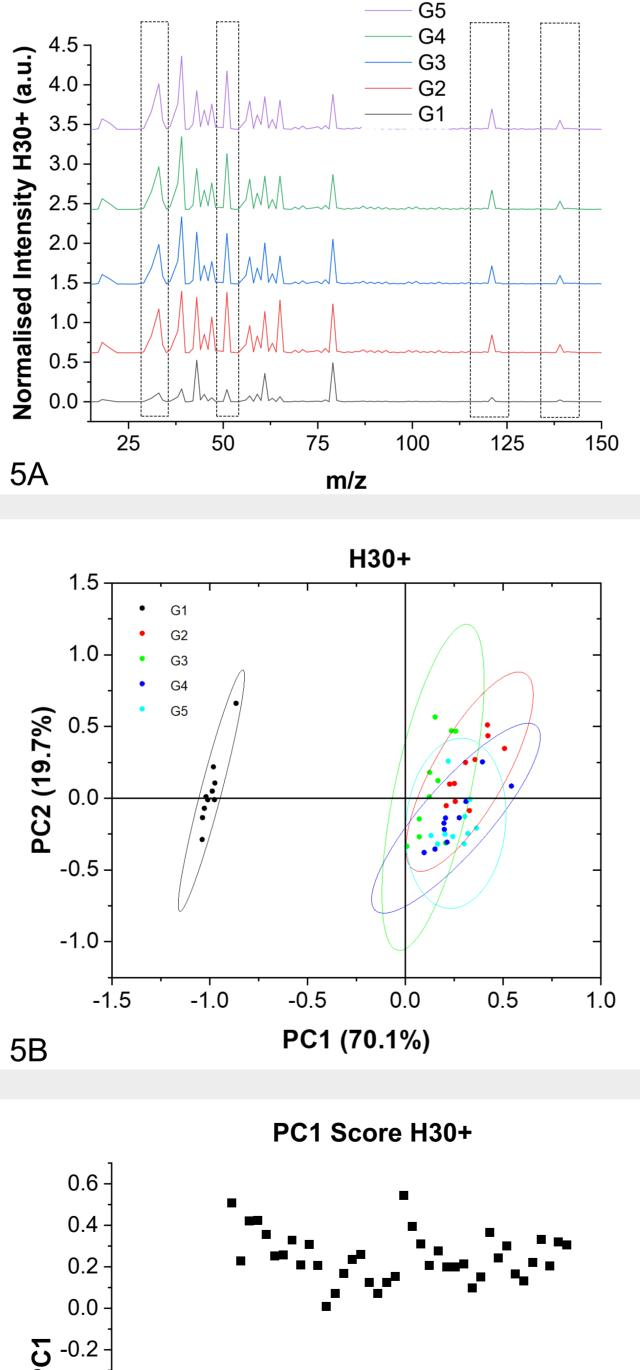


Figure 4: SIFT-MS mass scan NO+ reagent (n=10): A) Intensity versus m/z ratio. Sampling intervals: G1, G2, G3, G4, G5; B) PCA score plot PC1 versus PC2; C) PC2 score versus sampling interval G1-G5.



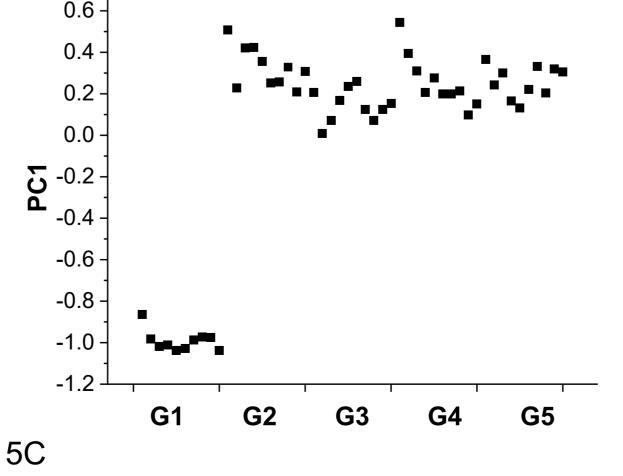


Figure 5: SIFT-MS mass scan H30+ reagent (n=10): A) Intensity versus m/z ratio. Sampling intervals: G1, G2, G3, G4, G5; B) PCA score plot PC1 versus PC2; C) PC2 score versus sampling interval G1-G5.

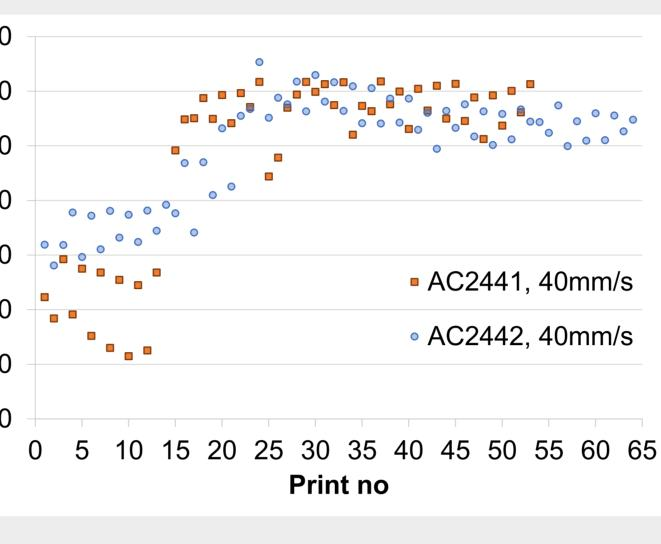
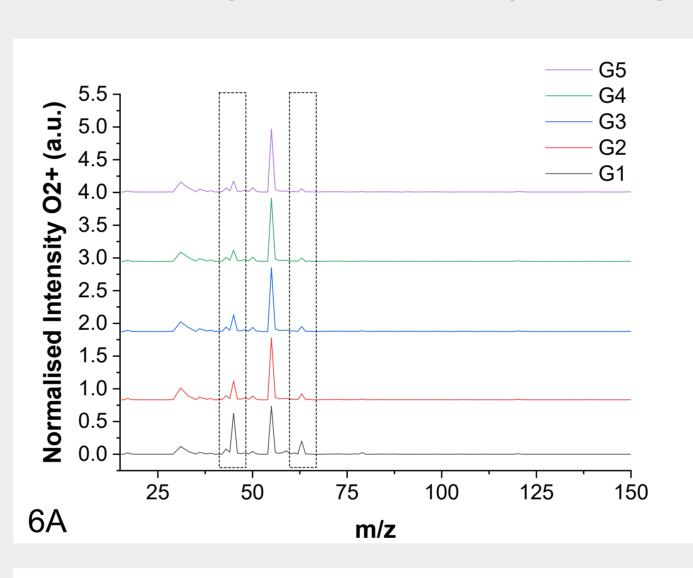
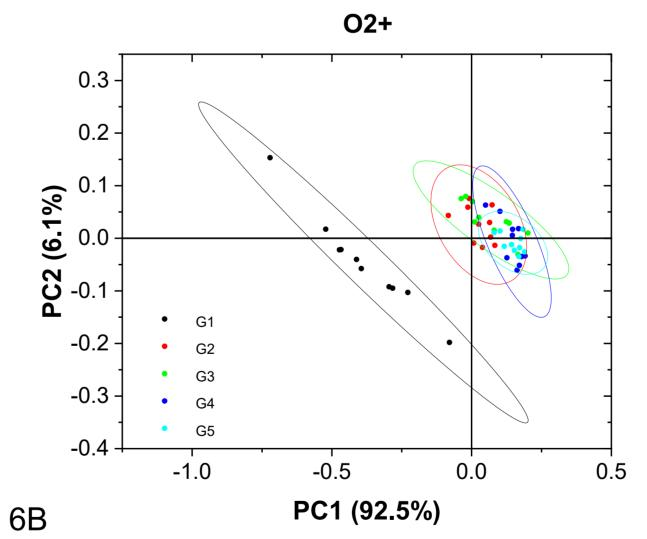


Figure 2: 3DP Tablet weight versus number of prints of a 50 % w/w PCM-Plasdone [™] S-630 formulation processed at 130 ℃ and linear print speed of 40 mm/s: orange squares – manufacture run 1, blue circles – manufacture run 2.



Figure 3: Voice200ultra, Syft Technologies.





PC1 Score O2+

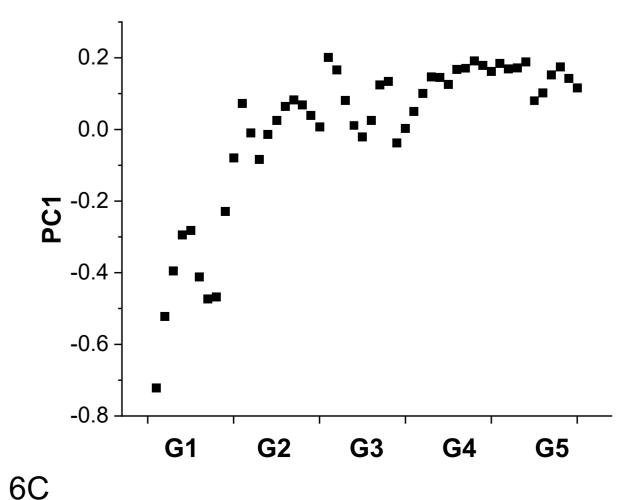
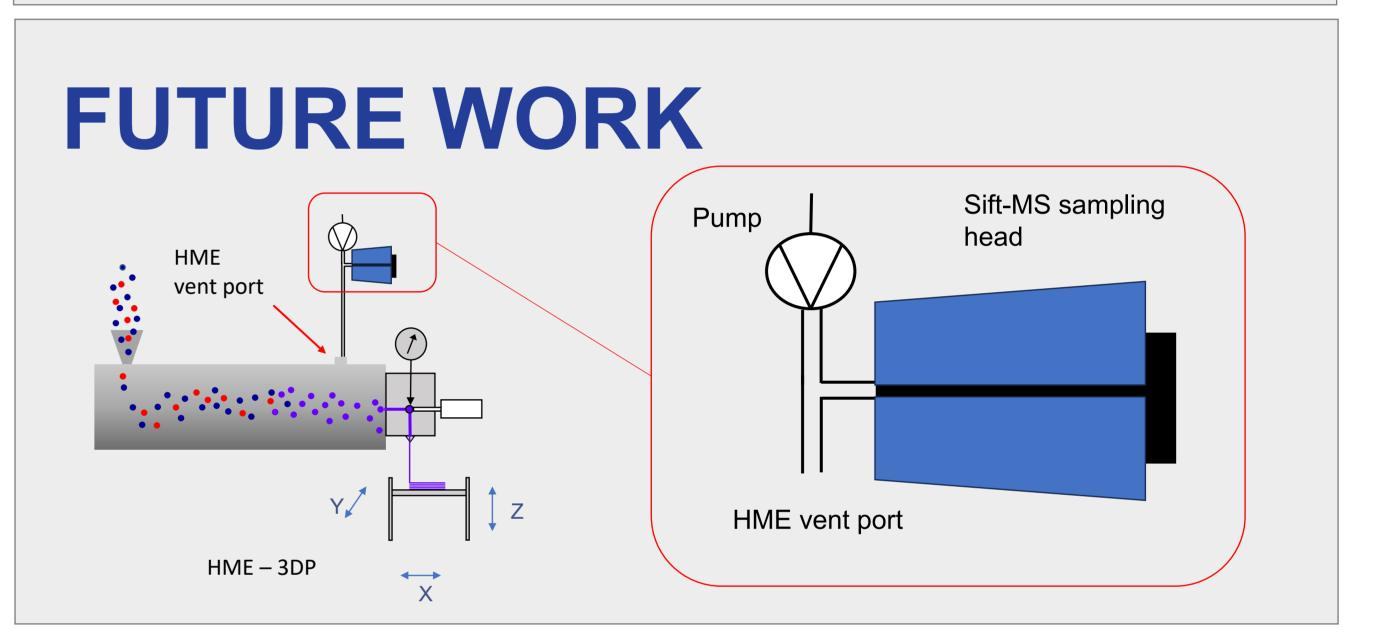


Figure 6: SIFT-MS mass scan O2+ reagent (n=10): A) Intensity versus m/z ratio. Sampling intervals: G1, G2, G3, G4, G5; B) PCA score plot PC1 versus PC2; C) PC1 score versus sampling interval G1-G5.



CONCLUSION(S)

SIFT-MS analysis of a 3DP manufacturing process related a change in volatile organic compounds profile to changes in weight of the final pharmaceutical product.



FUNDING/GRANT/ENCORE/ REFERENCE OR OTHER USE

The authors would like to acknowledge that this work was carried out in the CMAC National Facility supported by the EPSRC (Grant ref EP/P006965/1) and by UKRPIF (UK Research Partnership Fund) award from the Higher Education Funding Council for England (HEFCE) (Grant ref HH13054). G. W. Halbert is funded by Cancer Research UK (C149/A20496). We would like to thank the National Facility team for their support in this project. We would also like to thank Ashland for the donation of polymer.

References

[1] E. Prasad, J. Robertson, G.W. Halbert, Printability of pharmaceutical polymers in FDM 3D printers, Virtual PharmSci : APS international conference. Virtual. 2021. [2] E. Prasad, J. Robertson, G.W. Halbert, Identifying the operating space and repeatability of a novel filament free FDM printer, AAPS 2022 Pharm Sci 360, Boston, MA, USA, 2022, [3] A. Smith, E. Bordos, J. Robertson, A. Florence, The application of SIFT-MS for examining the degradation of polymers, CMAC Summer School, Dunblane, 2023.

