This is a peer-reviewed, accepted author manuscript of the following conference paper: Mäki, K, Baranauskas, M, Motta, S, Stallman, A, Seferi, Y, Feng, Z, Burt, G, Franke, M, Nestle, D & Misara, S 2024, 'Control architecture for smart digital node providing hybrid AC/DC supply' in 2023 8th IEEE Workshop on the Electronic Grid (eGRID), IEEE, Piscataway, NJ. https://doi.org/10.1109/eGrid58358.2023.10380905

# Control Architecture for Smart Digital Node providing Hybrid AC/DC Supply

Kari Mäki VTT Technical Research Centre of Finland Tampere, Finland kari.maki@vtt.fi

> Yljon Seferi University of Strathclyde Glasgow, Scotland yljon.seferi@strath.ac.uk

Marius Baranauskas VTT Technical Research Centre of Finland Espoo, Finland marius.baranauskas@vtt.fi

Zhiwang Feng University of Strathclyde Glasgow, Scotland zhiwang.feng@strath.ac.uk

David Nestle Smartplace, Kassel, Germany david.nestle@smartrplace.de Sergio Motta VTT Technical Research Centre of Finland Espoo, Finland sergio.motta@vtt.fi

Graeme Burt University of Strathclyde Glasgow, Scotland graeme.burt@strath.ac.uk

Siwanand Misara Smartplace Kassel, Germany siwanand.misara@smartrplace.de Alex Stallman AMP X Limited Edinburgh, Scotland astallman@amp.energy

Martin Franke Fraunhofer IEE Kassel, Germany martin.franke@iee.fraunhofer.de

*Abstract*—STRATA project develops a fully new digitally enabled concept for increasing the intelligence of distribution transformers and for enabling them to serve as local service nodes for different stakeholders. The project is building multiple prototypes for the new unit as well as the control system around it. This paper focuses on the architecture work taken for the concept to allow proper information exchange and controllability across different use cases and stakeholders under different conditions. The paper discusses the high-level architecture as well as the functional dimensions of defined use cases. Practical examples from different setups are presented, complemented with first experiences and ideas for future work to be undertaken.

# Keywords—smart grids, energy communities, grid architectures, resilience, renewable energy, digitalization

#### I. INTRODUCTION

Within the fast-progressing energy transition and trend of societal electrification, the typical distribution transformer is in a key position to provide customer-oriented energy services. These services can support, for instance, the integration of local renewables, fast EV charging or establishment of local energy communities. At the same, services can be offered for energy markets or as ancillary services for the local grid. In order to provide such services, and bring more features to LV grid management, a conventional MV/LV transformer is upgraded to a Smart Digital Node (SDN). In this concept, the distribution transformer will act as a service centre for local energy communities and create value in terms of new services and resilience for distribution grid and flexibility markets [1].

The implementation concept of SDN or more generally Smart Transformer (STx) to materialise successfully requires an active integration of all stakeholders' needs, translated into physical and logical actions by systems, technologies, and devices that must jointly and effectively coordinate and communicate their state and actions. Therefore, devices and systems from different domains, disciplines, and vendors must be interoperable which means to exchange information easily without any technical constraints.

To address the increase in complexity of reflecting the large number and diversity of system solutions and interoperability needs, the Smart Grid Architecture Model (SGAM) framework has been employed [2]. The SGAM framework is useful in describing STx functional solutions holistically, on a case-bycase basis, in a consistent and unambiguous manner. The benefit of using the SGAM framework can be considered twofold. From the system operator perspective, SGAM provides a useful representation of a smart grid solution placed into the context of the network assets, supporting utilities to identify interoperability requirements to be accomplished and technical functions and components to be added to the system to fulfil their business objective [3], [4]. From the point of view of testing and validation of the smart grid solutions prior to commercialisation and deployment, SGAM framework can support research institutes to analyse interoperability requirements at an early stage and facilitate the design of a testing environment for integration of new functions, components, equipment, or complete control solutions [5], [6]. For the above reasons, the SGAM approach has been employed to develop and present the use cases supported by the smart transformer functionalities. Use of such reference framework also allows more integrated approach for evaluating the performance of complex systemic solution, providing easier progress to test case definitions, prototype validation, piloting and eventually to rollout of the verified solution [5], [6].

This paper presents the further findings of ERA-NET project STRATA -*Smart Transformation for Resilience And community services Through digitAl grid layer* – with a focus on the control architecture for the smart digital node to provide LV AC and DC supply. The paper is organized as follows. Firstly, the SDN concept is explained briefly. Secondly, the functional architecture is discussed with reference to the SGAM model.

Thirdly, the data and communication architecture are defined. Finally, application examples are listed for the planned architecture in Scottish, Finnish and German application cases.

# II. CONTROL ARCHITECTURE FOR SMART DIGITAL NODE CONCEPT

The Smart Digital Node (SDN) concept proposes an alternative to a conventional MV/LV distribution transformer. SDN is connected to the MV grid on the infeed side and provides both LVAC and LVDC as an output. The LVDC supply can be extended to a DC microgrid or kept in close vicinity to SDN as a DC bus for better DER integration or EV charging. The SDN concept also integrates on-site batteries for energy storage and local EV fast charging.

Other alternatives to support the smart operation and management of distribution networks, and to increase network flexibility and release additional capacity within the LV network infrastructure have been proposed utilizing smart transformer (STx) [7], and Solid State Transformers (SST) [8], [9].

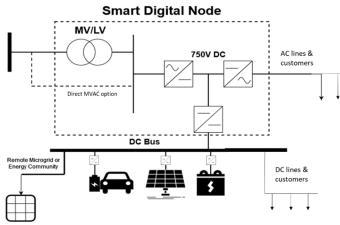


Figure 1: Smart Digital Node primary system overview.

A step-down transformer or direct MVAC infeed can be utilized on the grid input side depending on the power electronics configuration (this selection may change at different stages of concept piloting). For control and monitoring purposes, SDN is equipped with communication and data gateway devices connected remotely to customer terminals. An overview of the technical concept is presented in Figure 1.

For efficient organization within existing grid architectures, the SDN utilizes a layered control hierarchy. As illustrated in Figure 2, SDN controls are coordinated towards medium voltage (MV) and low voltage (LV) grid sides. In addition to power hardware infrastructure, the SDN concept includes capabilities for control and functionalities as well as data and communication. In addition, business models and applications are developed upon the concept.

At the local level, the control architecture utilizes different subsystems. The converter drive is controlled via power line communication (PLC) or a similar controller. A higher-level control and optimization system is also foreseen, integrating the controls for the power electronics, battery storage, EV charging, customer-side demand response as well as other controllable resources. This system is responsible for overall optimization for market prices, self-sufficiency for local energy production, coordination with other SDNs to provide grid services, participation in local peer-to-peer markets or other objectives, depending on the targeted use case. Some of the components have subsystems responsible for specific characteristics: for example, battery storage has a local battery management system (BMS) to manage battery lifetime issues, and an EV charging unit is dependent on the conditions of the EV being charged. The SDN management system will prioritize all the potential (and possibly competing and contradictory) service requests, according to rules established in advance.

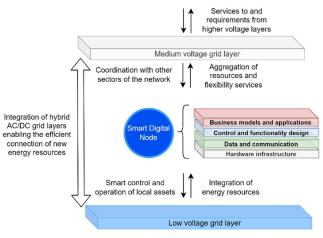
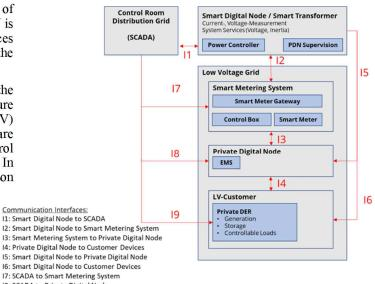


Figure 2: Layered control architecture for SDN and its integration with grid architecture

The SDN control system integrates with the SCADA system on grid control side, which is a common requirement for DNOs. On the customer side, the SDN can utilize several measurements, for instance data from smart meters, dedicated control boxes or PV inverters. Within the SDN concept, the final customer can be AC or DC connected depending on the setup. In case of AC customer, the metering arrangement is



<sup>18:</sup> SCADA to Private Digital Node 19: SCADA to Customer D

Figure 3: Local communication interface options

standardised at national levels, whereas for full DC customer supply, the interface needs to be designed differently for metering, protection and other features [10]. Figure 3 presents options for communication interfaces between subsystems.

#### III. MAPPING USE CASES ON FUNCTIONAL LAYERS

STRATA project develops 7 use cases utilizing the SDN concept. While they pose different requirements in terms of control functionalities, the common control and communication architecture is defined to enable all these use cases. Table 1 summarizes the key characteristics of each use case. The use cases have been further processed into requirements for the Smart Digital Node unit, including the converters and other technical equipment, control system as well as connectivity towards customer and DSO systems. The use cases are also processed towards test cases and success criteria for first prototypes built during the project.

Following the principles of SGAM framework [2], detailed LVDC grid use cases for a STx have been mapped on a functionality layer, considering dimensions for different

domains and zones. The SGAM reference framework has been considered to address the complexity of representing the large number and diversity of system solutions offered by the STx consistently. This is achieved through unique features of the SGAM framework capturing three dimensions – one dimension representing interoperability aspects across different layers, and two more dimensions capturing the domains and zones of smart grid planes [2]. Each individual layer (business, function, information, communication, and component) details the interaction of systems, services, and components from different perspectives. The SGAM layers have been produced using the Unified Modelling Language (UML) tool of Enterprise Architect in conjunction with the SGAM toolbox [11], [12].

The smart transformer can act as a service node to directly power a fast EV charging station. In supporting the EV charging process during peak electricity demand, an energy storage system (local batteries) may be connected to the DC link of the smart transformer.

Use case	Description	Objective
UC1: Basic grid management	The supply for LVAC and LVDC sides must always follow the general	Providing the right
functions including voltage	requirements in terms of voltage amplitudes, frequency and power quality	quality of supply for
control, frequency control, power	aspects such as harmonics or EMC. Protection must also be implemented,	all customers,
quality, protection.	following national safety requirements, and considering multiple faults	under all
	occurring simultaneously on AC and DC sides.	conditions.
UC2: Resilience	The SDN can improve reliability by means of withstanding short voltage dips and	Being able to
Ability to ride-through short	interruptions on the input supply side. Also, the SDN provides support during	improve reliability
voltage dips and interruptions,	longer events by utilizing energy storage or demand response.	and quality of
ensure stability and fast recovery.		supply with SDN.
UC3: Local optimization	SDN can be controlled according to different objectives and targets. The	SDN power flow
functions	optimization mode can be related to economic optimization (dynamic tariffs), to	optimization
Optimizing the operation for	self-sufficiency (maximizing use of local generation), to minimizing emissions	against the desired
chosen criteria (economic, self-	(depending on grid side emission intensity) as well as other criteria defined by	criteria.
sufficiency, emission related,	user.	
etc.)		
UC4: Improving local hosting	To increase local generation and consumption capacity, and minimize the	Integrate more
capacity for distributed	impact on grid connection, controllable resources can be adjusted dynamically.	high-power
generation, HVAC, EV charging,	This can be achieved by charging/discharging of SDN battery and by shifting	generation or load.
etc.	loads through demand response mechanism or utilizing a voltage	resources without
	regulation/reactive power control function in power electronics. When	reinforcing the grid.
	combining these functions, hosting capacity for the high demand from EVs and	
	HVAC can be improved significantly.	
UC5: Services towards local grid:	SDN is able to provide system services towards DSO, including voltage control,	Provide ancillary
voltage control, power peak	power peak avoidance, backup support situations or even power quality	services towards
avoidance, temporary backup	improvement. These services can be static agreements, or they can be	grid.
supply, power quality service.	dynamically requested by DSO.	
UC6: Services towards markets:	SDN can contribute to markets-led services, especially reserve markets and	Utilize SDN
reserve markets (FCR, FFR, etc.),	similar short-term opportunities. This will most likely happen through an	flexibility towards
balance responsible parties, spot	aggregator or balancing participant who activates the flexibility potential within	markets for
markets.	SDN based on the market situation.	economic benefit.
UC7: Services for local energy	SDN is able to act as a service node for the local energy community. This means	Offer flexible
community: local peer-to-peer	community services such as peer-to-peer transactions, shared EVs, shared PV	services to the
market, shared EV charging,	panels close to SDN, shared battery, etc. The community can offer services to	energy community.
common PV and storage, service	the grid and to markets (as in previous use cases), thus generating income for	
provision, etc.	the community. Overall, the community can define different control strategies:	
	being as self-sufficient as possible or performing economic optimization.	

Table 1: Summary of STRATA high-level use cases (UCs)

The smart transformer interfaces outside command signals, from the EV charging user interface, distribution network operator, and electricity market mechanisms. The smart transformer management system ensures dynamic control of the energy flow from the DC link or battery storage system to the EV charger and manages the availability of other services to prioritise this task.

Following the descriptions of the use cases, the functionalities required to realise the use case have been identified and added to the domains and zones of the smart grid plane. Other layers such as the component layer, the information layer, and the communication layer have been produced, but for the sake of brevity, only the functional layer has been presented here.

The functional layer is presented in Figure 4. As can be seen from the SGAM layer, most of the use case focuses on distribution system level domain dimension. In terms of zones, the use cases are distributed widely from market level to process level – this is an indicator of the complex set of inputs and

requirements that inform the operation of the Smart Transformer. The SGAM functional layer clearly facilitates the identification of logical interaction required among actors to achieve the functionality of the use case, and accelerate the delivery of new services and new management functionalities through smart transformer technologies. This functional layer drives the identification of interoperability requirements among systems and components (captured by the information and communication layers). Overall, the SGAM framework approach used to represent STx use cases clearly offers a number of advantages. The interoperability aspect supports utilities to recognise technical constraints and requirements for a complete integration of STx functionalities into the distribution network, and testing laboratories to validate these new functionalities in real-time. Additionally, this can support standardisation activities to address uniformity in information and communication technologies for smart transformers.

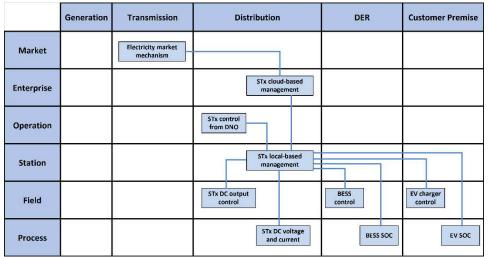


Figure 4. LVDC related use cases mapped on functional layers.

# IV. APPLICATION EXAMPLES

The architecture developed has been implemented in different application cases conducted within the project.

# A. German application case

In the German case, a central reactive power controller at the SDN has been developed for voltage control and an active power controller for transformer loading control have been developed, based on [13]. The control architecture of the active power controller is shown in Figure 5. Figure 6 shows a simulation of the working controller in a small grid with 5 loads.

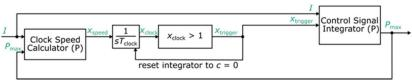


Figure 5: SDN central P controller.

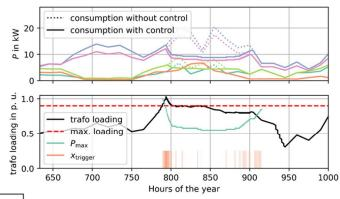
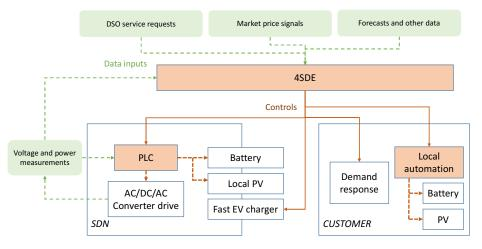


Figure 6: Reference power of the individual households (top) and transformer load and control signal of active power controller (bottom). P\_max limits the power consumption of distributed loads. The Clock Speed Calculator increases the frequency of triggers if the transformer loading gets closer to its limit. The Control Signal Integrator decreases the power limit with each trigger.

When the transformer loading falls below a first threshold (here: 0.8 p. u.) the power limit is increased again successively. If the loading falls below a second threshold (here: 0.7 p. u.) the power limit is released completely. As can be seen in the figure, the transformer load is successfully brought back below the limit value.



### B. Finnish application case

In the Finnish case, the environment to be studied considers a typical suburban or rural area network, where a transformer unit is located above ground, the customers are located within one kilometre from the transformer, and the LV grid is built and operated as a radial network. For initial tests, a community of around 10 customers served by the transformer is considered. These circumstances also match well with foreseen energy community developments within rural villages, remote areas and other limited areas.

The established control architecture relies on 4 Stage Decision Engine (4SDE) by THT Control as high-level control and optimization system. 4SDE is connected with different components, including the PLC-based converter drive control for the actual SDN prototype as well as customer level demand response controls. Communication towards customers will be utilizing Lora WAN wireless communication and simple control signals. 4SDE also receives external signals and performs the optimization as defined in the use case. The overall control hierarchy is presented in Figure 7.

In essence, the 4SDE control system provides a simple and efficient control platform that determines when the time is right to use a particular power supply and when is the right time to use each energy load. For both power supply and load components, the 4SDE applies a four-stage categorization (1. Always active – 2. Can be activated when optimal – 3. Activated as needed – 4. Storage unit: full flexibility). For the dynamic power request for each customer load, similar 4-stage categorization is applied (1. Not needed right now – 2. Can be used if optimal – 3. Should be used now – 4. Must be used now), which is applied for decision making within the demand response process. To perform the optimization, the 4SDE utilizes data for the current situation, as well as history data and forecasts for next 24 hours, and applies different parameters and thresholds defined for component types and customers.

The prototype as well as test setups being built are focusing on control functionality utilizing information like component status, grid measurements and external signals like market prices or weather forecasts. The control loop will cover SDN-level batteries and EV charging as well as customer-level demand response devices through wireless communication.

### Figure 7: Control hierarchy of Finnish application.

#### C. Scottish application case

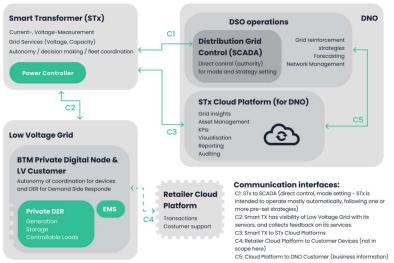
In the Scottish case, a distribution substation transformer for the UK grid is re-designed and augmented with bespoke power electronics and provided as an infrastructure upgrade to the DNO. The resulting Smart Transformer (STx) is currently being trialled on the grid in the UK [14].



Figure 8: Amp X Smart Transformer on the distribution network in the UK.

Dynamic autonomous voltage regulation and power factor optimisation are available to support the LV AC grid. When operating as part of a fleet, the STx can contribute to network stability by providing frequency control at inertial timescales through power flow modulation. With both onboard and AIenhanced cloud processing of the grid edge sensor data provided by the STx, the DNO can achieve new levels of grid visibility and control. On the DC side, the targeted use cases in the STRATA project centre around the provision of EV charging and harnessing a local BESS asset to supplement all of the above operations.

High-level architecture for the Scottish case is presented in Figure 9.



*Figure 9: Functional architecture of the Scottish application.* 

#### V. CONCLUSIONS AND FURTHER WORK

This paper presents the control architecture definitions made within the project so far. This work integrates with earlier technical specification presented for instance in [1]. The architecture defined is meant to be common, but still allowing different implementations and control logics within different cases as presented. Mapping of functionalities of use cases on SGAM reference framework supports a more uniform presentation of use cases to facilitate the technical and interoperability requirements for smart transformer technologies. This uniformity can facilitate a comprehensive quantitative analysis of different use cases leading to the identification of commonalities and differences, thereby supporting network operators in identifying feasible solutions, and policymakers in recognising gaps in regulatory frameworks. Additionally, it will allow stakeholders from different disciplines and domains to identify business cases of interest, centric on the smart transformer leading to the promotion of inclusiveness and collaboration. And lastly, the interoperability captured by information and communication layers may promote standardisation of data formats and communication protocols for smart transformers allowing different vendors to produce compatible devices with new features to advance the functionalities and benefits of smart transformer technologies.

The control architecture is taken to each development case and further to prototypes and test setups. While different cases presented have their own characteristics, common architecture allows for development of compatible services and business models. In addition to prototyping the SDN concept and validating it in lab and test setups, STRATA will continue to develop new services based on the concept, leading to new business models and possibilities for new actors finding roles.

STRATA has already defined target KPIs for the final products, in terms of technical performance but also regarding societal impact and benefits when applied more widely. Success criteria and KPIs will be an important part of assessment of validation tests to follow.

#### ACKNOWLEDGMENT

This project has been funded by partners of the ERA-Net Smart Energy Systems (eranetsmartenergy systems.eu) and Mission Innovation (missioninnovation.net) through the Joint Call 2020. As such, this project has received funding from the European Union's Horizon 2020 research and innovation programme under grant agreement No.883973. The authors acknowledge the support from national funding agencies Business Finland, Scottish Enterprise as well as German Ministry for Economy and Climate protection and the Projekträger Jülich within the project "STRATA" (FKZ 03EI6069A). The contents of this publication do not represent the opinion of the funding agencies or the EC. The authors are responsible for the contents of this publication.

#### References

- K. Mäki, S. Motta M. Baranauskas, M. Sillanpää, T. Vahtera, P. Ylirisku and V. Kohonen (2023) "Smart Transformer as an Energy Community Service Node". In 27th International Conference on Electricity Distribution - CIRED, Rome, 2023.
- [2] CEN-CENELEC-ETSI, "Smart Grid Reference Architecture," Int. Bus., vol. 1, no. November, pp. 1–118, 2011.
- [3] R. Santodomingo et al., "SGAM-based methodology to analyse Smart Grid solutions in DISCERN European research project," in 2014 IEEE International Energy Conference (ENERGYCON), 2014, pp. 751–758.
- [4] M. Uslar et al., "Applying the smart grid architecture model for designing and validating system-of-systems in the power and energy domain: A European perspective," *Energies*, vol. 12, no. 2, 2019.
- [5] E. Guillo-Sansano *et al.*, "Transitioning from centralized to distributed control using SGAM to support a collaborative development of web of cells architecture for real time control," no. June, pp. 1–4, 2016.
- [6] M. H. Syed *et al.*, "Laboratory infrastructure driven key performance indicator development using the smart grid architecture model, *CIRED -Open Access Proc. J.*, vol. 2017, no. 1, pp. 1866–1870, Oct. 2017
- [7] M. Liserre, G. Buticchi, M. Andresen, G. De Carne, L. F. Costa, and Z.-X. Zou, "The Smart Transformer: Impact on the Electric Grid and Technology Challenges," *IEEE Ind. Electron. Mag.*, vol. 10, no. 2, pp. 46–58, 2016.
- [8] V. Psaras et al., "Protection of LVDC Networks Integrating Smart Transformers: The Case of LV Engine Falkirk Trial Site," *The 17th International Conference on AC and DC Power Transmission (ACDC* 2021), Online Conference, 2021, pp. 204-209, doi: 10.1049/icp.2021.2470.
- [9] V. Psaras et al., "Protection study for SST-integrated LVDC networks with multiple feeders," 19th International Conference on AC and DC Power Transmission (ACDC 2023), Glasgow, UK, 2023, pp. 38-44, doi: 10.1049/icp.2023.1305.
- [10] A. Alahäivälä, K. Mäki, A. Kulmala, J. Ikäheimo, K. Forssen, Y. Cho, H. Kim, J. Cho, & J. Kim (2018) "Guidelines for Residential Customer Interface and Connection Principles in LVDC Grids". In CIRED 2018 Workshop Proceeding International Conference and Exhibition on Electricity Distribution. CIRED Workshop Proceedings Vol. 2018
- [11] C. Neureiter, D. Engel, J. Trefke, R. Santodomingo, S. Rohjans, and M. Uslar, "Towards consistent smart grid architecture tool support: From use cases to visualization," in *IEEE PES Innovative Smart Grid Technologies*, *Europe*, 2014, pp. 1–6.
- [12] SGAM Toolbox https://www.en-trust.at/downloads/sgam-toolbox/
- [13] Pabón Ospina L.D., "Combined zonal and local control using gridforming inverters in a complex medium and low-voltage island grid: a study case in a realistic German network" September 2023.
- [14] UK Power Networks spearheads world-first smart transformer trial: <u>https://www.ukpowernetworks.co.uk/news/uk-power-networks-spearheads-world-first-smart-transformer-trial</u>