In situ generation of Mes_2Mg as a non-nucleophilic carbon-centred base reagent for the efficient one-pot conversion of ketones to silyl enol ethers

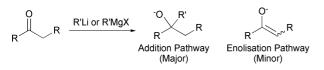
William J. Kerr,*^a Allan J. B. Watson^a and Douglas Hayes^b

Received 5th February 2008, Accepted 11th February 2008 First published as an Advance Article on the web 25th February 2008 DOI: 10.1039/b802082e

Treatment of commercially available MesMgBr with 1,4-dioxane produces the key Mes₂Mg reagent *in situ* which then mediates the deprotonation of ketones to deliver trimethylsilyl enol ethers, at readily accessible temperatures and without any nucleophilic addition, in an expedient and high yielding one-pot process.

Introduction

The use of organometallic reagents to install functionality within molecules is of paramount importance in organic synthesis. Of the wealth of transformations that are possible using organometallic species, the classical use of lithium- and magnesium-based reagents to introduce a particular group in a nucleophilic manner remains a widely used and successful methodology.¹ Having stated this, certain problems can arise when attempting the addition of such organometallic reagents into an enolisable carbonyl group. In particular, yields are often reduced due to deprotonation at the α -position, resulting in the formation of an enolate ion, thus lowering the efficiency of the intended addition process (Scheme 1).¹ Methods to overcome this enolisation have been developed, and include the addition of cerium salts which can dramatically reduce enolisation and so improve the yields of addition products in such reactions.²



Scheme 1 Reaction of organometallic reagents with carbonyl compounds.

While the enolisation of carbonyl groups is therefore possible using carbon-centred organometallic reagents, this process is generally viewed as a detrimental side reaction which must be avoided. Having stated this, in a series of seminal studies, Schlosser *et al.* showed how the kinetic basicity of reagents such as *n*-butyllithium could be appreciably and usefully enhanced by the addition of species such as potassium *tert*-butoxide to increase deprotonation rates.³ Despite this, scant attention has been directed towards the direct use of magnesium-based reagents as base species. However, when considered more closely, use of carbon-centred organomagnesium reagents has the potential to provide an effective method of performing such deprotonations. Most importantly, such processes would require fewer added components, *e.g.* alkoxides (as used in the Schlosser-type systems) or amines (as required in the ubiquitous LDA reagent), thus expediting reaction set-up and generating fewer reaction by-products.⁴

Results and discussion

Development of magnesium based carbon-centred bases

Following on from that stated above, we recently reported the development of bismesitylmagnesium (Mes₂Mg, 2) as an effective reagent for the deprotonation of a range of ketone substrates and the formation of silyl enol ethers.⁵ This reagent was shown to be a non-nucleophilic and thermally stable carbon-centred base, which can be used at more readily accessible temperatures (e.g. 0 °C) and, compared to more standard deprotonation methods, avoids the wasteful use of amine additives. However, one drawback to this technique is that the requisite Mes₂Mg reagent is not commercially available. Nonetheless, this species 2 can be efficiently prepared in a separate process from 2-mesitylmagnesium bromide⁶ (MesMgBr, 1) and 1,4-dioxane (Scheme 2).⁷ Having stated this, this procedure requires some degree of practical manipulation, including removal of the prepared Mes₂Mg solution via cannula without transferral of the precipitated MgBr₂·1,4-dioxane polymer, 3 (Scheme 2). Additionally, the Mes₂Mg solution must then be stored appropriately, under air- and moisture-free conditions, before use. Therefore, to enhance the applicability of bismesitylmagnesium as a carboncentred base species, a deprotonation protocol which operates from commercially available MesMgBr solution, and without the prior isolation of Mes₂Mg, would clearly be advantageous. Our endeavours towards this goal are delineated here.

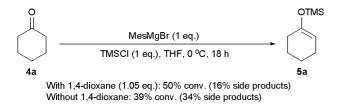
$$\begin{array}{c|c} MesMgBr & \underbrace{1,4-Dioxane (1.05 eq.)}_{THF} & Mes_2Mg + MgBr_2.1,4-Dioxane \\ 1 & \hline 1 & 2 & 3 \\ \hline & Scheme 2 & Preparation of Mes_3Mg. \end{array}$$

In order to establish a practically more efficient Mes_2Mg mediated deprotonation protocol, we envisaged the development of a system which combined the preparation of the key Mes_2Mg reagent with the deprotonation and electrophilic quench process. Towards this objective, initial reactions using a combination of MesMgBr and 1,4-dioxane, with an optimised quantity of TMSCl

[&]quot;Department of Pure and Applied Chemistry, WestCHEM, University of Strathclyde, 295 Cathedral Street, Glasgow, Scotland, UK G1 1XL. E-mail: w.kerr@strath.ac.uk; Fax: +44 141 548 4246; Tel: +44 141 548 2959

^bGlaxoSmithKline, Medicines Research Centre, Gunnels Wood Road, Stevenage, Hertfordshire, UK SG1 2NY

at 0 °C,⁵ provided a moderate 50% conversion to the desired silyl enol ether, using cyclohexanone as the ketone substrate (Scheme 3). However, a 16% conversion to side (addition) products was also noted. Comparatively, without 1,4-dioxane, a decreased 39% conversion to silyl enol ether product was registered, while the conversion to side products increased to 34% (Scheme 3). This indicated that the 1.4-dioxane additive was essential in order to moderate the nucleophilic characteristics of the parent Grignard reagent, presumably by promotion of in situ disproportionation to the less nucleophilic Mes₂Mg reagent.⁵



Scheme 3 Preliminary one-pot reactions with MesMgBr.

With these somewhat encouraging results in hand, optimisation of the system began with the inclusion of controlled quantities of LiCl. As shown in Table 1, the inclusion of LiCl as an additive, in addition to 1,4-dioxane, within this developing onepot process, appreciably enhanced the efficiency of the silyl enol ether formation. More specifically, using two molar equivalents of LiCl delivered an almost quantitative conversion to the silyl enol ether 5a, now with no trace of side (addition) products (entry 1). If the 1,4-dioxane additive was omitted, conversion increased from the 50% observed in the control reaction to an improved 72%, however, the level of side products also increased to 27% (Scheme 3 vs. Table 1, entry 2). Lowering of the LiCl loading level only resulted in less efficient conversion to silvl enol ether (Table 1, entry 3), while halving the quantity of 1,4-dioxane decreased the conversion to product and, once again, increased the side product ratio (Table 1, entry 4).

In addition to the optimisation shown in Table 1, an analysis of reaction time indicated that the conversion to silvl enol ether within the emerging one-pot method proceeded significantly more quickly than when pre-isolated Mes₂Mg was employed. As shown in Scheme 4, the silvl enol ether product is delivered in 93%conversion after only 1 h, compared to the 96% achieved after 8 h using the previously developed protocol with preformed Mes₂Mg.⁵

Having established these optimised conditions, we next sought to assess their generality by application to a range of substrates at the readily accessible 0 °C reaction temperature (Table 2). Pleasingly, the developed one-pot protocol performed effectively in all cases explored, giving the silvl enol ether products in high isolated yield, with no addition products being detected in any case. This method also delivered some steric selectivity with the

Table 1 Optimisation of LiCl and 1,4-dioxane additives

Entry	1,4-Dioxane/eq.	LiCl/eq.	Conversion to 5a (side products) ^{<i>a</i>}
1	1.05	2	98% (—)
2		2	72% (27%)
3	1.05	1	81% (—)
4	0.525	2	84% (13%)

" Determined by G.C. analysis; see Experimental Section.



formation of only the kinetic deprotonation product 5f from ketone 4f. Furthermore, using these one-pot conditions with the more sensitive ketone, 4-chlorobutyrophenone 4h, the silyl enol ether 5h was obtained in 80% isolated yield, with no addition, substitution, or elimination products being observed (Table 2, entry 8); with this example the stereoselectivity of the process was also excellent, with only the Z-silyl enol ether isomer, Z-4h, being detected by ¹H NMR. Moreover, control reactions have

Table 2 Silyl enol ether formation in a one pot protocol with MesMgBra ö OTMS

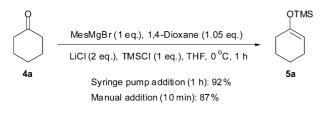
R						
R LiCl (2 eq.), TMSCl (1 eq.), 0 °C, 1 h R S						
Entry	Ketone	Product	Yield ^b			
1	0 4a	OTMS 5a	92%			
2	0 4b	OTMS	85%			
3	0 4c	OTMS 5c	96%			
4	O tBu tBu	OTMS 5d ^t Bu	94%			
5	Ph 4e	OTMS Ph	85% ^c			
6	O U 4f	OTMS 5f	93% ^d			
7	Ph 4g	OTMS Ph 5g	93%			
8	Ph 4h	OTMS Ph 5h	80%			
9		OTMS	96%			

^a See Experimental section. ^b Isolated yield after purification. ^c Z : E 4.9 : 1. ^d The only product detected was that (5f) from kinetic deprotonation.

shown further benefits of this carbon-centred magnesium base protocol over those with analogous lithium reagents: treatment of cyclohexanone with MesLi, under similar conditions at 0 °C, delivered only 13% conversion to the desired enol ether, with the major product being *C*-silylated mesitylene.^{4f} Additionally, use of LDA in the reaction with 4-chlorobutyrophenone **4h**, under analogous conditions to those employed here, led only to elimination products.

Improvements to the one-pot procedure

Having successfully established this general one-pot process, some further investigations were made in an attempt to enhance the potential overall scope and applicability of this procedure. Firstly, to this stage we had utilised a one hour syringe pump addition of the ketone substrate, since this had been the standard procedure used for all of our previous investigations into asymmetric deprotonation reactions with chiral magnesium amide bases.⁸ However, it was unknown whether this slow addition procedure was necessary for reactions utilising Mes₂Mg, either as a preformed reagent or as generated *in situ*. To address this, we performed the deprotonation of cyclohexanone, **4a**, under the optimised one-pot conditions and with the introduction of the ketone being completed manually over 10 minutes (Scheme 5). Pleasingly, the reaction utilising simple manual addition delivered comparable yields of the desired product **5a**.



Scheme 5 Manual vs. syringe pump addition.

Following this useful practical development, the scalability of the one-pot Mes_2Mg procedure was assessed by carrying out gram-scale reactions under the optimised one-pot conditions with manual addition of the ketone substrates, as detailed in Fig. 1. Gratifyingly, the developed MesMgBr conditions could be successfully applied on enhanced scale to the deprotonation of the substrates illustrated: the benchmark substrate **4a** (cyclohexanone) and also the more sensitive substrate **4h** (4-chlorobutyrophenone) gave the corresponding silyl enol ether products **5a** and **5h** in 90% and 83% yield, respectively. The efficiencies of these gramscale reactions compare very favourably with the results achieved previously and as delineated above (Table 2).

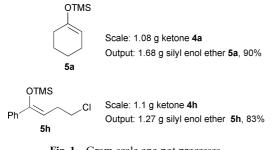


Fig. 1 Gram-scale one-pot processes.

Consideration of the structure of Mes₂Mg·LiCl

Mes₂Mg is known to exist as the solvated dimer Mes₂Mg·(THF)₂.^{7*a*-*c*} However, in the presence of LiCl it is likely that this structure will change. It is conceivable that, upon introduction of LiCl, Mes₂Mg will form an 'ate-type complex.⁹ Indeed, 'ate complexes have been suggested as the reactive species in magnesium–halogen exchange reactions mediated by Grignard reagents in the presence of LiCl, as pioneered by Knochel and co-workers.¹⁰ Two possibile 'ate complex structures are shown in Fig. 2.

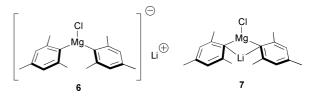


Fig. 2 Possible structures of Mes₂Mg·LiCl.

While the charge-separate complex **6** is a possibility, the Libridged structure **7** is considered more likely due to literature precedent for a similar 'ate complex, **8**, which has been isolated from the treatment of $(2,4,6-{}^{i}Pr_{3}C_{6}H_{2})_{2}Mg$ with $(2,4,6-{}^{i}Pr_{3}C_{6}H_{2})Li$ (Fig. 3).⁷⁶

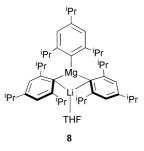
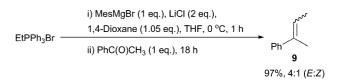


Fig. 3 Analogous 'ate complex $[Li(THF)_{0.6}(Et_2O)_{0.4}][Mg(2,4,6-^{i}Pr_3C_6H_2)_3]$.

Further support for an 'ate-type structure comes from the observation that 'ate complexes derived from dialkylmagnesium reagents and cryptands displayed increased nucleophilicity and basicity compared to the parent reagent alone.¹¹ Endeavours towards the isolation and identification of the species generated from Mes₂Mg and LiCl are ongoing.

Further applications of Mes₂Mg

A final exploratory reaction was performed to expand the possible applications of our developed conditions. Here, Mes₂Mg, prepared *in situ* from MesMgBr and 1,4-dioxane, was treated with ethyltriphenylphosphonium bromide and the resultant ylide was used in a Wittig reaction with acetophenone (Scheme 6). Using



Scheme 6 Wittig reaction using *in situ* generated Mes_2Mg as the base reagent.

Conclusions

In conclusion, we have further developed our magnesium-based carbon-centred base protocols to provide a practically more convenient procedure which operates from a commercially available Grignard reagent. In addition, while employing only 1 equivalent of MesMgBr to generate 0.5 mol of Mes₂Mg *in situ*, this new procedure delivers the desired products in high yield and with greatly increased efficiency in comparison to our previously described methods.⁵ Furthermore, these processes can be performed on gram-scale and without the requirement for any slow addition procedures. Throughout, the protocols led to carbon-centred base species which are completely non-nucleophilic, even at the routinely employed temperature of 0 °C.

Experimental

All reactions were carried out using flame dried Schlenk apparatus. Purging refers to an evacuation/nitrogen-refilling procedure. Solutions and solvents were added via syringe. THF and 1,4-dioxane were dried by heating to reflux over sodium wire using benzophenone ketyl as indicator, and then distilled under N2. Diethyl ether and light petroleum were used as purchased from suppliers without further purification. Light petroleum (petrol) refers to the fraction of bp 30-40 °C. 2-Mesitylmagnesium bromide,6 obtained as a 1 M solution in THF, was standardised using salicaldehyde phenylhydrazone as indicator.¹² Cyclohexanone 4a, cyclopentanone 4b, cycloheptanone 4c, propiophenone 4e, 2-methylcyclohexanone 4f, acetophenone 4g, 4-chlorobutyrophenone 4h, and α -tetralone 4i, were dried by heating to reflux over calcium chloride and distilled either under reduced pressure or under nitrogen and stored over 4 Å molecular sieves under N₂. 4-tert-Butylcyclohexanone 4d was recrystallised twice from dry hexane at 4 °C and stored under N₂. Chlorotrimethylsilane was distilled under N₂ and stored over 4 Å molecular sieves and under N₂.

Gas chromatography was carried out using a Hewlett Packard 5890 Series 2 Gas Chromatograph fitted with a Varian WCOT Fused Silica Column containing a CP-SIL 19CB coating and using H₂ as carrier gas (80 kPa): (i) injector/detector temperature, 200 °C; (ii) initial oven temperature, 45 °C; (iii) temperature gradient, 20 °C min⁻¹; (iv) final oven temperature, 190 °C; and (v) detection method, FID. Thin layer chromatography was carried out using Camlab silica plates coated with indicator UV₂₅₄. These were analysed using a Mineralight UVGL-25 lamp or developed using a vanillin solution. Flash column chromatography was carried out using Prolabo silica gel (230-400 mesh). IR spectra were obtained on a Perkin Elmer Spectrum One machine. ¹H and ¹³C spectra were recorded on a Bruker DPX 400 spectrometer at 400 MHz and 100 MHz, respectively. Chemical shifts are reported in ppm. Coupling constants are reported in Hz and refer to ${}^{3}J_{H-H}$ interactions unless otherwise specified. High resolution mass spectra were obtained using a JEOL JMS-700 high resolution mass spectrometer. The ionization method used was electron impact (EI) with perfluorokerosene (PFK) as the reference compound.

General experimental procedure

A Schlenk tube was charged with LiCl (2 mmol, 85 mg) and flamedried under vacuum. The tube was purged three times with N_2 before cooling to room temperature and charging with MesMgBr (1 M solution in THF, 1 mmol, 1 mL), 1,4-dioxane (1.05 mmol, 88 mg, 0.09 mL) and THF (9 mL). The mixture was stirred for 15 min at room temperature before cooling to 0 °C. TMSCI (1 mmol, 109 mg, 0.13 mL) was added and the mixture was stirred for 5 min before addition of the ketone (1 mmol) as a solution in THF (2 mL) over 1 h via syringe pump. The reaction mixture was stirred at 0 °C under N₂ for 1 h before being quenched with sat. aq. NaHCO₃ solution (10 mL). The mixture was allowed to warm to room temperature before extracting with $Et_2O((1 \times 40 \text{ mL}) + (2 \times 10^{-1} \text{ mL}))$ 25 mL)). The combined organic extracts were dried (Na₂SO₄) and a representative sample was analysed by GC to obtain the ketone to silvl enol ether conversion. The solution was then filtered and concentrated in vacuo to afford a residue which was purified by column chromatography eluting with 1% Et₂O-petrol to afford the silyl enol ether product.

1-Trimethylsilyloxycyclohexene (5a).^{13,14,15a,16} Using the general experimental procedure above with cyclohexanone 4a gave 1-trimethylsilyloxycyclohexene 5a as a colourless oil (157 mg, 92%): v_{max} (DCM): 1668 cm⁻¹; δ_{H} (400 MHz, CDCl₃): 0.18 (s, 9H, Si(CH₃)₃), 1.48–1.54 (m, 2H, CH₂), 1.63–1.69 (m, 2H, CH₂), 1.97–2.03 (m, 4H, 2 × CH₂), 4.86–4.88 (m, 1H, CH).

1-Trimethylsiloxycyclopentene (5b).^{13,14,15b,17} Using the general experimental procedure above with cyclopentanone **4b** gave 1-trimethylsiloxycyclopentene **5b** as a colourless oil (133 mg, 85%): v_{max} (DCM): 1645 cm⁻¹; δ_{H} (400 MHz, CDCl₃): 0.20 (s, 9H, Si(CH₃)₃), 1.82–1.90 (m, 2H, CH₂), 2.24–2.29 (m, 4H, 2 × CH₂), 4.62–4.63 (m, 1H, CH).

1-Trimethylsilyloxycycloheptene (5c).¹⁸ Using the general experimental procedure above with cycloheptanone **4c** gave 1-trimethylsilyloxycycloheptene **5c** as a colourless oil (177 mg, 96%): v_{max} (DCM): 1660 cm⁻¹; δ_{H} (400 MHz, CDCl₃): 0.18 (s, 9H, Si(CH₃)₃), 1.50–1.59 (m, 4H, 2 × CH₂), 1.66–1.70 (m, 2H, CH₂), 1.97–2.01 (m, 2H, CH₂), 2.22–2.24 (m, 2H, CH₂), 4.86–4.88 (m, 1H, CH).

4-*tert***-Butyl-1-***trimethylsilyloxy-1-cyclohexene* (5d).^{8c,19,20} Using the general experimental procedure above with 4-*tert*-butylcyclohexanone **4d** gave 4-*tert*-butyl-1-trimethylsilyloxy-1-cyclohexene **5d** as a colourless oil (213 mg, 94%): v_{max} (DCM): 1672 cm⁻¹; $\delta_{\rm H}$ (400 MHz, CDCl₃): 0.19 (s, 9H, Si(CH₃)₃), 0.90 (s, 9H, 3 × CH₃), 1.21–1.29 (m, 2H, CH₂), 1.78–1.85 (m, 2H, CH₂), 1.98–2.09 (m, 3H, CH+CH₂), 4.84–4.86 (m, 1H, CH); $\delta_{\rm C}$ (100 MHz, CDCl₃): 0.1, 24.1, 24.8, 26.9, 30.6, 31.8, 43.8, 103.6, 150.0.

1-Phenyl-1-silyloxyprop-1-ene (5e).^{13,17,21,22} Using the general experimental procedure above with propiophenone **4e** gave 1-phenyl-1-silyloxyprop-1-ene **5e** as a colourless oil (175 mg, 85%): v_{max} (DCM): 1686, 1652 cm⁻¹; δ_{H} (400 MHz, CDCl₃): *Z*-isomer: 0.17 (s, 9H, Si(CH₃)₃), 1.76 (d, 3H, CH₃, *J* = 6.9 Hz), 5.35 (q, 1H, CH, *J* = 6.9 Hz), 7.23–7.49 (m, 5H, 5 × ArCH); *E*-isomer: 0.15 (s, 9H, Si(CH₃)₃), 1.73 (d, 3H, CH₃, *J* = 7.3 Hz), 5.13 (q, 1H, CH, *J* = 7.3 Hz), 7.23–7.49 (m, 5H, 5 × ArCH).

6-Methyl-1-trimethylsilyloxy-1-cyclohexene (5f).^{13,14,16} Using the general experimental procedure above with 2-methylcyclohexanone 4f gave 6-methyl-1-trimethylsilyloxy-1-cyclohexene 5f as a colourless oil (171 mg, 93%): v_{max} (DCM): 1660 cm⁻¹; δ_{H} (400 MHz, CDCl₃): 0.19 (s, 9H, Si(CH₃)₃), 1.04 (d, 3H, CH₃, J = 7.0 Hz), 1.36–1.41 (m, 1H, CH), 1.45–1.49 (m, 1H, CH), 1.57–1.59 (m, 1H, CH), 1.78–1.82 (m, 1H, CH), 1.98–2.02 (m, 2H, CH₂), 2.14–2.15 (m, 1H, CH), 4.81 (td, 1H, CH, J = 3.9, 1.2 Hz).

1-Phenyl-1-trimethylsiloxyethylene (5g).^{14,15c,23} Using the general experimental procedure above with acetophenone **4g** gave 1-phenyl-1-trimethylsiloxyethylene **5g** as a colourless oil (179 mg, 93%): v_{max} (DCM): 1620 cm⁻¹; δ_{H} (400 MHz, CDCl₃): 0.28 (s, 9H, Si(CH₃)₃), 4.45 (d, 1H, CH₂, J = 1.7 Hz), 4.93 (d, 1H, CH₂, J = 1.7 Hz), 7.27–7.36 (m, 3H, 3 × ArH), 7.60–7.62 (d, 2H, 2 × ArH, J = 8.4 Hz).

Z-4-Chloro-1-phenyl-1-trimethylsilyloxybut-1-ene (5h).⁵ Using the general experimental procedure above with 4-chlorobutyrophenone **4h** gave Z-4-chloro-1-phenyl-1-trimethylsilyloxybut-1-ene **5h** as a colourless oil (204 mg, 80%): v_{max} (DCM): 1649 cm⁻¹; $\delta_{\rm H}$ (400 MHz, CDCl₃): 0.15 (s, 9H, Si(CH₃)₃), 2.68 (q, 2H, CH₂, J = 7.1 Hz), 3.59 (t, 2H, CH₂, J = 7.2 Hz), 5.27 (t, 1H, CH, J = 7.1 Hz), 7.26–7.34 (m, 3H, 3 × ArCH), 7.47 (dd, 2H, 2 × ArH, J = 6.8, 1.5 Hz); $\delta_{\rm C}$ (100 MHz, CDCl₃): 0.8, 29.9, 44.4, 106.6, 125.8, 128.1, 128.3, 138.9, 151.6. High resolution mass spectrum (EI) *m/z*: ³⁵Cl 254.0890; ³⁷Cl 256.0839; C₁₃H₁₉ClOSi (M⁺) requires ³⁵Cl 254.0894; ³⁷Cl 256.0864.

(3,4-Dihydro-1-naphthyloxy)trimethylsilane (5i).^{154,18} Using the general experimental procedure above with α -tetralone 4i, gave (3,4-dihydro-1-naphthyloxy)trimethylsilane 5i, as a colourless oil (210 mg, 96%): v_{max} (DCM): 1638 cm⁻¹; $\delta_{\rm H}$ (400 MHz, CDCl₃): 0.38 (s, 9H, Si(CH₃)₃), 2.42–2.47 (m, 2H, CH₂), 2.89 (t, 2H, CH₂, J = 7.8 Hz), 5.32 (t, 1H, CH, J = 4.6 Hz), 7.21–7.36 (m, 3H, 3 × ArCH), 7.54 (d, 1H, ArCH, J = 7.4 Hz).

General experimental procedure for non-syringe pump (manual) addition process

A Schlenk tube was charged with LiCl (2 mmol, 85 mg) and flamedried under vacuum. The tube was purged three times with N_2 before cooling to room temperature and charging with MesMgBr (1 M solution in THF, 1 mmol, 1 mL), 1,4-dioxane (1.05 mmol, 88 mg, 0.09 mL) and THF (9 mL). The mixture was stirred for 15 min at room temperature before cooling to 0 °C. TMSCl (1 mmol, 109 mg, 0.13 mL) was added and the mixture was stirred for 5 min before addition of cyclohexanone 4a (1 mmol, 98 mg) as a solution in THF (2 mL) manually (by syringe) over 10 min. The reaction mixture was stirred at 0 °C under N₂ for 1 h before being quenched with sat. NaHCO₃ aq. solution (10 mL). The mixture was allowed to warm to room temperature before extracting with $Et_2O((1 \times 40 \text{ mL}) + (2 \times 25 \text{ mL}))$. The combined organic extracts were dried (Na_2SO_4) and a representative sample was analysed by GC to obtain the ketone to silvl enol ether conversion. The solution was then filtered and concentrated in vacuo to afford a residue which was purified by column chromatography eluting with 1% Et₂O-petrol to afford the silvl enol ether product **5a** as a colourless oil (148 mg, 87%).

Silyl enol ether preparations on enhanced scale

The general procedure detailed above for manual addition was used in the following preparations:

i) For the gram-scale preparation of **5a**: LiCl (22 mmol, 935 mg); MesMgBr (1 M solution in THF, 11 mmol, 11 mL); THF (99 mL); 1,4-dioxane (11.55 mmol, 1.02 g, 0.98 mL); TMSCl (11 mmol, 1.2 g, 1.41 mL); cyclohexanone **4a** (11 mmol, 1.08 g, 1.14 mL); a reaction time of 2.5 h delivered the product 1-trimethylsilyloxycyclohexene (**5a**) as a colourless oil (1.68 g, 90%). Spectral details as above.

ii) For the gram-scale preparation of **5h**: LiCl (12 mmol, 255 mg); MesMgBr (1 M solution in THF, 6 mmol, 6 mL); THF (99 mL); 1,4-dioxane (6.3 mmol, 555 mg, 0.54 mL); TMSCl (6 mmol, 652 mg, 0.77 mL); 4-chlorobutyrophenone **4h** (6 mmol, 1.1 g, 0.96 mL); a reaction time of 2.5 h delivered the product Z-4-chloro-1-phenyl-1-trimethylsilyloxybut-1-ene (**5h**) as a colourless oil (1.27 g, 83%). Spectral details as above.

2-Phenylbut-2-ene (9)²⁴

A 20 mL round bottomed flask was charged with LiCl (2 mmol, 85 mg) and flame dried under high vacuum. The flask was purged three times and allowed to cool to room temperature. MesMgBr (1 M solution in THF, 1 mmol, 1 mL), THF (5 mL) and 1,4dioxane (1.05 mmol, 88 mg, 0.09 mL) were added and the solution was stirred for 30 minutes. A separate 50 mL flask was flame dried under high vacuum, cooled and purged with nitrogen then charged with EtPPh₃Br (1 mmol, 371 mg) and THF (5 mL) and cooled to 0 °C. The prepared Mes₂Mg solution was then introduced to the second flask via cannula. The resulting solution was then stirred for 1 h before addition of acetophenone (1 mmol, 120 mg, 0.12 mL) as a solution in THF (2 mL) over 1 h via syringe pump, followed by stirring at 0 °C for 18 h. The mixture was concentrated in vacuo to give a residue which was dry loaded onto silica using DCM as the dissolving solvent. Purification by column chromatography using 10% Et₂O-petrol afforded the product 9 as a colourless oil (128 mg, 97%): v_{max} (DCM): 3025, 1498 cm⁻¹; δ_{H} (400 MHz, CDCl₃): *E*-isomer: 1.82 (dd, 3H, CH_3 , J = 5.4, 1.5 Hz), 2.01 (d, 3H, CH_3 , J = 1.1 Hz), 5.88 (q, 1H, C=CH, J = 5.5 Hz), 7.21–7.25 (m, 2H, $2 \times ArH$), 7.30–7.40 (m, 3H, $3 \times ArH$); Z-isomer: 1.61 (dd, 3H, CH_3 , J = 5.4, 1.5 Hz), 2.01 (d, 3H, CH_3 , J = 1.1 Hz), 5.59 (q, 1H, C=CH, J = 5.5 Hz), 7.21–7.25 (m, 2H, 2 × ArH), 7.30–7.40 (m, 3H, $3 \times \text{Ar}H$).

Acknowledgements

University Press, New York, 2001.

We would like to thank the EPSRC and the Chemistry Innovation Knowledge Transfer Network (formerly Crystal Faraday) for a studentship (AJBW), GlaxoSmithKline for further financial support, and the EPSRC Mass Spectrometry Service, University of Wales, Swansea for analyses.

References

 (a) L. Brandsma and H. D. Verkruijsse, Preparative Polar Organometallic Chemistry, Springer-Verlag, Berlin, 1987; (b) L. Brandsma and H. D. Verkruijsse, Synthesis of Acetylenes, Allenes and Cumulenes, A Laboratory Manual, Elsevier, Amsterdam, 1981; (c) J. Clayden, N. Greaves, S. Warren and P. Wothers, Organic Chemistry, Oxford

- Sasho, H. Ohe, S. Aka and Y. Kita, Tetrahedron Lett., 1985, 26, 1549; (b) T. Imamoto, Y. Sugiura and M. Takiyama, Tetrahedron Lett., 1984, 25, 4233; (c) T. Imamoto, T. Kusumoto, Y. Tawarayama, Y. Suiura, T. Mita, Y. Hatanaka and M. Yokoyhama, J. Org. Chem., 1984, 49, 3904; (d) T. Imamoto, N. Takiyama, K. Nakamura, T. Hatajima and Y. Kamiya, J. Am. Chem. Soc., 1989, 111, 4392. 3 (a) M. Schlosser, J. Organomet. Chem., 1967, 8, 9; (b) M. Schlosser, Pure Appl. Chem., 1988, 60, 1627; (c) M. Schlosser, G. Katsoulos and S. Takagishi, Synlett, 1990, 747; (d) B. J. Wakefield, The Chemistry of Organolithium Compounds, Pergamon Press, Oxford, 1974. 4 Only a relatively small number of examples of carbon-centred bases
 - have been described in the literature, presumably due to competing carbonyl addition; in particular, the enolisation of hindered ketones, such as trityl ketones, has been achieved with n-butyllithium and also with trimethylaluminium using, at least, stoichiometric quantities of the organometallic reagent; additionally, the bulky triphenylmethyllithium and triphenylmethylpotassium reagents have been used to mediate the enolisation of certain ketones; mesityllithium has seen rare and atypical usage for the enolisation of specific ketones, and at appreciably low temperatures (e.g. -50 °C); and, more recently, gallium-based reagents, such as GaEt₃, have been used to deprotonate methylene protons with some selectivity, although elevated temperatures (125 °C) and 1.5 molar equivalents of the organometallic reagent are required: (a) D. Seebach, M. Ertaş, R. Locher and W. B. Schweizer, Helv. Chim. Acta, 1985, 68, 264 ("BuLi, AlMe₃); (b) M. Ertaş and D. Seebach, Helv. Chim. Acta, 1985, 68, 961 ("BuLi, AlMe₃); (c) E. A. Jeffery and A. Meisters, J. Organomet. Chem., 1974, 82, 307 (AlMe₃); (d) H. O. House and B. M. Trost, J. Org. Chem., 1965, 30, 1341 (Ph₃CLi, Ph₃CK); (e) H. O. House and V. Kramar, J. Org. Chem., 1963, 28, 3362 (Ph₃CK); (f) R. B. Woodward, E. Logusch, K. P. Nambiar, K. Sakan, D. E. Ward, B.-W. Au-Yeung, P. Balaram, L. J. Browne, P. J. Card, C. H. Chen, R. B. Chênevert, A. Fliri, K. Frobel, H.-J. Gais, D. G. Garratt, K. Hayakawa, W. Heggie, D. P. Hesson, D. Hoppe, I. Hoppe, J. A. Hyatt, D. Ikeda, P. A. Jacobi, K. S. Kim, Y. Kobuke, K. Kojima, K. Krowicki, V. J. Lee, T. Leutert, S. Machenko, J. Martens, R. S. Matthews, B. S. Ong, J. B. Press, T. V. Rajan Babu, G. Rousseau, H. M. Sauter, M. Suzuki, K. Tatsuta, L. M. Tolbert, E. A. Truesdale, I. Uchida, Y. Ueda, T. Uyehara, A. T. Vasella, W. C. Vladuchick, P. A. Wade, R. M. Williams and H. N.-C. Wong, J. Am. Chem. Soc., 1981, 103, 3210 (MesLi); (g) Y. Nishimura, Y. Miyake, R. Amemiya and M. Yamaguchi, Org. Lett., 2006, 8, 5077 (GaEt₃).

2 For examples on the use of cerium salts to reduce the basicity of

organolithium and organomagnesium reagents, see: (a) Y. Tamura, M.

- 5 W. J. Kerr, A. J. B. Watson and D. Hayes, Chem. Commun., 2007, 5049. 6 Commercially available from Aldrich Chemical Company, CAS# [2633-66-1], catalogue no. 227234.
- 7 B. J. Wakefield, Organomagnesium Methods in Organic Synthesis, Academic Press, London, 1995. For additional preparations, see: (a) W. Seidel and I. Bürger, Z. Anorg. Allg. Chem., 1978, 447, 195; (b) K. M. Waggoner and P. P. Power, Organometallics, 1992, 11, 3209; (c) D. M. Knotter, D. M. Grove, W. J. J. Smeets, A. L. Spek and G. van Koten, J. Am. Chem. Soc., 1992, 114, 3400.

- 8 (a) M. J. Bassindale, J. J. Crawford, K. W. Henderson and W. J. Kerr, Tetrahedron Lett., 2004, 45, 4175; (b) E. L. Carswell, D. Hayes, K. W. Henderson, W. J. Kerr and C. J. Russell, Synlett, 2003, 1017; (c) K. W. Henderson, W. J. Kerr and J. H. Moir, Tetrahedron, 2002, 58, 4573; (d) J. D. Anderson, P. García García, D. Hayes, K. W. Henderson, W. J. Kerr, J. H. Moir and K. P. Fondekar, Tetrahedron Lett., 2001, 42, 7111; (e) K. W. Henderson, W. J. Kerr and J. H. Moir, Chem. Commun., 2001, 1722; (f) K. W. Henderson, W. J. Kerr and J. H. Moir, Synlett, 2001, 1253; (g) K. W. Henderson, W. J. Kerr and J. H. Moir, Chem. Commun., 2000, 479.
- 9 For reviews on 'ate chemistry, see: (a) R. E. Mulvey, F. Mongin, M. Uchiyama and Y. Kondo, Angew. Chem., Int. Ed., 2007, 46, 3802; (b) R. E. Mulvey, Organometallics, 2006, 25, 1060.
- 10 F. Kopp, A. Krasovskiy and P. Knochel, Chem. Commun., 2004, 2288. For recent reviews of this area, see: (a) H. Ila, O. Baron, A. J. Wagner and P. Knochel, Chem. Commun., 2006, 583; (b) P. Knochel, W. Dohle, N. Gommermann, K. K. Kneisel, F. Kopp, T. Korn, I. Sapountzis and V. A. Vu, Angew. Chem., Int. Ed., 2003, 42, 4302
- 11 (a) H. G. Richey, Jr. and B. A. King, J. Am. Chem. Soc., 1982, 104, 4672; (b) E. P. Squiller, R. R. Whittle and H. G. Richey, Jr., J. Am. Chem. Soc., 1985, 107, 432; (c) H. G. Richey, Jr. and D. M. Kushlan, J. Am. Chem. Soc., 1987, 109, 2510; (d) A. D. Pajerski, M. Parvez and H. G. Richey, Jr., J. Am. Chem. Soc., 1988, 110, 2660.
- 12 B. E. Love and E. G. Jones, J. Org. Chem., 1999, 64, 3755.
- 13 D. Bonafoux, M. Bordeau, C. Biran, P. Cazeau and J. Dunogues, J. Org. Chem., 1996, 61, 5532.
- 14 H. O. House, L. J. Czuba, M. Gall and H. D. Olmstead, J. Org. Chem., 1969, 34, 2324.
- 15 (a) Commercially available from Aldrich Chemical Co., CAS# [6651-36-1], catalogue no. 144819; (b) Commercially available from Aldrich Chemical Co., CAS# [19980-43-9], catalogue no. 283126; (c) Commercially available from Aldrich Chemical Co., CAS# [13735-81-4], catalogue no. 235040; (d) Commercially available from Aldrich Chemical Co., CAS# [38858-72-9], catalogue no. 540390.
- 16 I. Kopka and M. W. Rathke, J. Org. Chem., 1981, **46**, 3771. 17 C. H. Heathcock, S. K. Davidsen, K. T. Hug and L. A. Flippin, J. Org. Chem., 1986, 51, 3027.
- 18 R. Rathore and J. K. Kochi, J. Org. Chem., 1996, 61, 627.
- 19 C. M. Cain, R. P. C. Cousins, G. Coumbarides and N. S. Simpkins, Tetrahedron, 1990, 46, 523.
- 20 C.-D. Graf, C. Malan, K. Harms and P. Knochel, J. Org. Chem., 1999, **64**, 5581.
- 21 C. H. Heathcock, C. T. Buse, W. A. Kleschick, M. C. Pirrung, J. E. Sohn and J. Lampe, J. Org. Chem., 1980, 45, 1066.
- 22 F. A. Davis, A. C. Sheppard, B.-C. Chen and M. S. Haque, J. Am. Chem. Soc., 1990, 112, 6679.
- 23 Y. Matano, N. Azuma and H. Suzuki, J. Chem. Soc., Perkin Trans. 1, 1994, 1739.
- 24 Y. Kawai, Y. Inaba and N. Tokitoh, Tetrahedron: Asymmetry, 2001, 12, 309